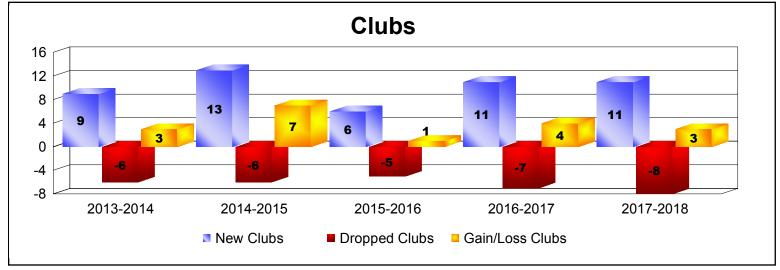
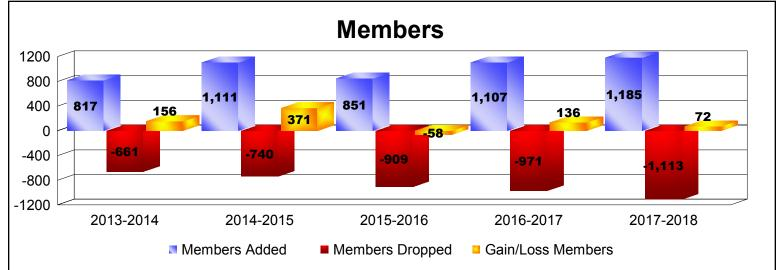
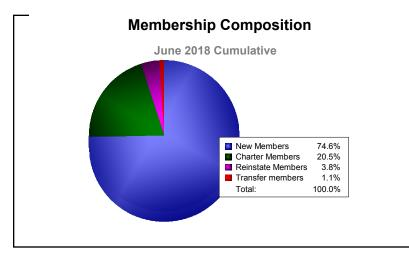
District 317 A

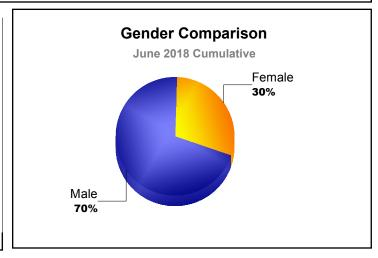
As of June 2018 Cumulative

Year	New Clubs	Dropped Clubs	Gain/ Loss Clubs	New Members	Charter Members	Reinstate Members	Transfer Members	Total Member Added	Total Members Dropped	Gain/ Loss Members
2013-2014	9	-6	3	581	199	27	10	817	-661	156
2014-2015	13	-6	7	675	345	80	11	1111	-740	371
2015-2016	6	-5	1	563	252	9	27	851	-909	-58
2016-2017	11	-7	4	654	389	57	7	1107	-971	136
2017-2018	11	-8	3	884	243	45	13	1185	-1113	72
Average	10	-6	4	671	286	44	14	1014	-879	135









MBR0065 Page 1 of 1 8/27/2018 9:24:52AM